CENTRE FOR DYNAMIC MACROECONOMIC ANALYSIS WORKING PAPER SERIES



CDMA10/01

Sunspots and Credit Frictions*

Sharon Harrison[†]
Barnard College,
Columbia University

Mark Weder[‡] University of Adelaide CDMA and CEPR

JANUARY 12, 2010

ABSTRACT

We examine a general equilibrium model with collateral constraints and increasing returns to scale in production. The utility function is nonseparable, with no income effect on the consumer's choice of leisure. Unlike this model without a collateral constraint, we find that indeterminacy of equilibria is possible. Hence, business cycles can be driven by self-fulfilling expectations. This is the case for more realistic parametrizations than in previous, similar models without these features.

JEL Classification: E32.

Keywords: Business Cycles, Credit Markets, Collateral Constraint, Sunspots.

^{*}We would like to thank Lawrence Christiano, Martin Fukac, Tim Kam, Keiichiro Kobayashi, Narayana Kocherlakota, and workshop participants at the Reserve Bank of New Zealand for helpful comments. All remaining errors are, of course, our own.

[†] Department of Economics, Barnard College, Columbia University, 3009 Broadway, New York, NY 10027, USA. sh411@columbia.edu

[‡] School of Economics, University of Adelaide, Adelaide SA 5005, Australia, mark.weder@adelaide.edu.au

1 Introduction

Starting with Benhabib and Farmer (1994) and Farmer and Guo (1994), a large literature now exists in which a standard real business cycle model is modified to include sufficiently high increasing returns to scale, resulting in indeterminate equilibria driven by sunspot shocks. Jaimovich (2008) and Meng and Yip (2008) (hereafter MYJ) add non-separable preferences as in Greenwood, Hercowitz and Huffman (1988) (hereafter GHH) to the one-sector model with increasing returns to scale. With no income effects on leisure, they find that indeterminacy is ruled out, no matter the size of returns to scale. Here, we overturn MYJ's results by adding a collateral constraint as in Kiyotaki and Moore (1997). The addition of a collateral constrained borrowing limit allows for the existence of indeterminacy and hence endogenous, expectations-driven business cycles. In addition, this indeterminacy results with empirically plausible returns to scale.

In our model, land is the only asset and credit takes on the following form. Firms must pay for some of their inputs before production takes place, and so they must borrow within the period. This assumption appears to be relevant for the workings of typical firms. For example, evidence in Devereux and Schiantarelli (1989) suggests that firms fund a significant part of their current expenses with external funds. In our model, we restrict this funding to credit from the banking sector. The credit constraint stands in for a lack of contract enforcement, which limits the amount of credit firms can obtain with their collateral. If firms fail to repay debt, the creditors will seize the collateralized land and sell it.

In most previous one-sector models, whether or not indeterminacy results can be understood as follows. Upon optimistic expectations about the future,

¹See Benhabib and Farmer (1999) for an excellent survey.

²See also Kocherlakota (2000, 2009).

agents act upon (subjectively) higher wealth. Hence, labor supply shifts inwards. In the Benhabib-Farmer-Guo set-up, with increasing returns high enough to make the reduced form labor demand upward sloping, employment rises and the expectation is self-fulfilled. In MYJ's set-up, there is no wealth effect on leisure, and so such expectations cannot be self-fulfilling.

On the contrary, in our model, with a collateral constraint, indeterminacy can result with downward sloping labor demand and no income effect. If people become optimistic about the prospects of the economy, their demand for assets, in particular, land, rises. As it is in fixed supply, the price of land surges, relaxing the credit constraint. The amount of borrowing goes up proportionately with the price of the collateralizable land. This starts a positive feedback: firms are able to expand production as labor demand shifts out. Real economic activity increases, and the optimistic expectation is self-fulfilled.

We examine two versions of the model. In both, indeterminacy is possible. In the first, output is produced with labor, land and capital. In addition, the utilization rate of capital is allowed to vary. As in Wen (1998), including capital utilization simply serves to lower the threshold level of returns to scale necessary for indeterminacy, by increasing the elasticity of output with respect to labor. To further lower this threshold, the second version adds material inputs into the production function, so that firms produce gross output. This increases this elasticity even more.

Indeterminacy in the second version of our model is empirically plausible in two important ways.³ First, the threshold value of returns to scale is within the range estimated by many authors (for example Harrison, 2003). Second, this is the case for much lower labor supply elasticities than are typically assumed in previous work, where an infinite labor supply elasticity is often

³Cordoba and Ripoll (2004) obtain indeterminacy in a version of Kiyotaki and Moore (1997). However, they focus on parametrizations with determinacy.

used (for example Farmer and Guo, 1994 and Wen, 1998). In sum, the lack of an income effect, the binding collateral constraint and the inclusion of materials in the production function, all make sunspot equilibria easier to obtain.

The rest of this paper proceeds as follows. In Section 2 we outline the basic model, without material inputs. Section 3 describes the steady state and calibration. In Section 4, we quantify the regions in which indeterminacy exists. Section 5 adds material inputs to the model. Section 6 summarizes and suggests potential applications.

2 The artificial economy

Our economy is based on Kiyotaki and Moore's (1997) model of credit frictions.⁴ There is no fundamental uncertainty. The economy is populated by a continuum of (measure one) agents who have identical preferences. Each agent has access to a production technology. Let c_t be consumption and h_t the agents' own labor supply. Then, lifetime utility is given by

$$\sum_{t=0}^{\infty} \beta^t u(c_t, h_t)$$

with period utility

$$u(c_t, h_t) = \frac{1}{1 - \sigma} \left(c_t - \frac{\phi}{1 + \varepsilon} h_t^{1 + \varepsilon} \right)^{1 - \sigma}$$

which corresponds to Greenwood, Hercowitz and Huffman's (1988) quasiconvex utility. GHH preferences have the property that the supply of labor is immune to income effects. β denotes the discount factor. The disutility of working is measured by ϕ , $1/\varepsilon$ corresponds to the intertemporal elasticity of substitution in labor supply and $1/\sigma$ measures the elasticity of substitution of consumption. We restrict $0 < \beta < 1$, $\gamma > 0$, $\varepsilon > 0$, and $\sigma > 0$.

⁴Some of its simplications follow Kobayashi and Nutahara (2007),

The period budget constraint is

$$w_t h_t + y_t + q_t (a_{t-1} - a_t) \ge w_t n_t + c_t + k_{t+1} - (1 - \delta_t) k_t$$

with income on the left hand side and spending on the right hand side. Here, w_t is the real wage, and k_t stands for the stock of capital. We assume that agents do not work for themselves, and so each hires labor services n_t . In equilibrium, $h_t = n_t$. The agents enter the period with land holdings a_{t-1} while a_t denotes land holdings during production in period t. Each agent sells labor, land and capital services, and hires these services in the respective markets. Land is traded at the beginning of the period at price q_t , and is in fixed supply, which we normalize to one. Land is of the utmost importance in our model. It is required to be able to undertake production, which is the source of its demand.

As in most studies with variable capital utilization, u_t , the rate of depreciation, δ_t , is an increasing function of the utilization rate:

$$\delta_t = \frac{1}{\theta} u_t^{\theta} \qquad \theta > 1.$$

Finally, y_t is output; and its production is described by

$$y_t = a_t^{\nu} (u_t k_t)^{\alpha} n_t^{1-\alpha-\nu} Y_t^{\frac{\gamma}{1+\gamma}}.$$

Note that the producers face constant returns to scale at the private level. Y_t stands for aggregate output; and the externality in production is of size γ . All markets are perfectly competitive.

Each period, the price of land is determined in trade. Next, wages have to paid. Because the other transactions and production have not yet taken place, agents are forced to borrow working capital in advance in the form of (intratemporal) loans from financial intermediaries. To prevent default, the availability of credit is restricted by the endogenous borrowing constraint

$$\psi q_t a_t \ge w_t n_t \qquad \qquad 0 \le \psi \le 1.$$

As in Kiyotaki and Moore (1997), this constraint stands in for limited contract enforcement. Borrowers must put up valuable collateral against debt. The only asset accepted by creditors is land. If borrowers fail to repay their debt, the creditors will seize the land and sell it. Hence, an agent's loans cannot exceed the fraction ψ of the market value of the collateral. Repayment of the debt is assumed to occur within the current period such that there is a unit opportunity cost to funds. If ψ is large, the collateral constraint will not bind and the model reduces to the standard model. Here, we assume that this constraint is binding at all times (by choice of parametrization and its effect on ψ).

The program can be compactly written as

$$\max_{\{c_{t},h_{t},u_{t},k_{t+1},n_{t},a_{t}\}} \sum_{t=0}^{\infty} \beta^{t} \frac{1}{1-\sigma} \left(c_{t} - \frac{\phi}{1+\varepsilon} h_{t}^{1+\varepsilon} \right)^{1-\sigma} + \lambda_{t} \left[w_{t}h_{t} + a_{t}^{\nu} u_{t}^{\alpha} k_{t}^{\alpha} n_{t}^{1-\alpha-\nu} Y_{t}^{\frac{\gamma}{1+\gamma}} + q_{t}(a_{t-1} - a_{t}) - w_{t}n_{t} - c_{t} - k_{t+1} + (1-\delta_{t})k_{t} \right] + \mu_{t} \left[\psi q_{t}a_{t} - w_{t}n_{t} \right].$$

In equilibrium, $n_t = h_t$, and the optimality conditions imply that

$$\left(c_t - \frac{\phi}{1+\varepsilon} h_t^{1+\varepsilon}\right)^{-\sigma} = \lambda_t \tag{1}$$

$$\left(c_t - \frac{\phi}{1+\varepsilon} h_t^{1+\varepsilon}\right)^{-\sigma} \phi h_t^{\varepsilon} = \lambda_t w_t \tag{2}$$

$$(1 - \alpha - \nu)\frac{y_t}{h_t} - \frac{\lambda_t + \mu_t}{\lambda_t} w_t = 0$$
(3)

$$\beta \lambda_{t+1} q_{t+1} + \lambda_t \nu \frac{y_t}{q_t} + \psi \mu_t q_t - q_t \lambda_t = 0 \tag{4}$$

$$\beta \lambda_{t+1} \left[\alpha \frac{y_{t+1}}{k_{t+1}} + 1 - \delta_{t+1} \right] - \lambda_t = 0 \tag{5}$$

$$\psi q_t a_t - w_t h_t = 0 \tag{6}$$

$$\alpha \frac{y_t}{u_t} = u_t^{\theta - 1} k_t \tag{7}$$

and

$$y_t = a_t^{\nu(1+\gamma)} u_t^{\alpha(1+\gamma)} k_t^{\alpha(1+\gamma)} h_t^{(1-\alpha-\nu)(1+\gamma)}$$
(8)

Equations (1) and (2) describe the consumption leisure trade-off. Equation (3) denotes the demand for labor; this condition is distorted by the borrowing constraint. In the absence of credit frictions, $\mu_t = 0$, and the standard condition equating the marginal product and wage results. Equation (4) describes the intertemporal demand for land. Equation (5) is the usual intertemporal Euler equation and (6) repeats the borrowing constraint. Equation (7) equates the marginal product and marginal cost of raising the utilization rate. Equation (8) is the production technology in symmetric equilibrium. Finally, we have the aggregate resource constraint

$$y_t - c_t - k_{t+1} + (1 - \delta)k_t = 0 \tag{9}$$

as well as the equilibrium condition

$$a_t = 1. (10)$$

3 The steady state and calibration

Let us now turn to the unique stationary state of this economy. Since it is not standard, we describe it in some detail. Below we discuss our calibrations of $\frac{\mu}{\lambda}$, $\frac{k}{y}$, $\frac{wh}{y}$, β , σ and δ . Once these are set, the steady state can be computed. The intertemporal Euler equation for capital,

$$1 - \beta \left[\alpha (1 - \eta) \frac{y}{k} + 1 - \delta \right] = 0$$

determines α . Next (3)

$$(1 - \alpha - \nu)\frac{y}{wh} = 1 + \frac{\mu}{\lambda}$$

yields a value for ν . The consumption share, c/y, is determined by (8)

$$\delta = \frac{y}{k}(1 - \frac{c}{y}).$$

The intertemporal Euler equation for capital and the collateral constraint become

$$\frac{\nu}{1 - \beta - \frac{\mu}{\lambda}\psi} = \frac{aq}{y}$$

and

$$\psi \frac{qa}{y} - \frac{wh}{y} = 0.$$

These form a system of two equations in two unknowns which can be solved for $\frac{aq}{y}$ and ψ . Lastly,

$$\theta = \frac{1 - \beta(1 - \delta)}{\beta \delta}.$$

We calibrate our economy to averages of the US economy. The fundamental period is a quarter. In our benchmark calibration, we assume $\sigma=1$, $\beta=1.03^{-1/4}$ and $\delta=0.02$. The capital to GDP ratio is set to 9, which corresponds to Maddison's (1991) annual value for the US ratio of gross nonresidential capital stock to GDP. Empirical measures of the intertemporal elasticity of labor supply, $1/\varepsilon$, are largely varied. Kimball and Shapiro (2008) suggest that the Frisch elasticity of labor supply is about one. Gourinchas and Parker (2002) present estimates that range from 0.7 to 2.2. We set $1/\varepsilon=2.2$. Hence, labor supply is significantly less elastic than is typical of models with indeterminacy (i.e. infinity), and it also less elastic than is normally assumed in real business cycle models (e.g. King, Plosser and Rebelo, 1988, use 4).⁵

Lastly, we set $\mu/\lambda = 0.255$, to ensure that the credit constraint is binding. In doing this, we choose the smallest possible value of μ/λ given the rest of our calibration. One way to interpret μ/λ is as an endogenous theory of the labor wedge. We can rewrite our first order condition for labor, (3), as:

$$\frac{\lambda}{\lambda + \mu} (1 - \alpha - \nu) \frac{y}{h} = w$$

⁵GHH preferences do not nest indivisible preferences, hence $\varepsilon = 0$ cannot be interpreted as Hansen-Rogerson. Jaimovich (2008) states that the Frisch labor supply elasticity is given by $(1 - \varepsilon h)/\varepsilon h$.

and consider the Chari, et al. (2003) interpretation of the wedge as a tax. That is, in

$$(1 - \tau)MPL = w$$

we have $\frac{\lambda}{\lambda + \mu} = 1 - \tau$, and hence a wedge of about 20 percent.⁶

We then log-linearize the model, reducing it to:

$$\begin{bmatrix} \widehat{k}_{t+1} \\ \widehat{y}_{t+1} \\ \widehat{c}_{t+1} \end{bmatrix} = \mathbf{M} \begin{bmatrix} \widehat{k}_t \\ \widehat{y}_t \\ \widehat{c}_t \end{bmatrix}.$$

Capital is the only predetermined variable, hence, indeterminacy requires that at least two eigenvalues of the matrix \mathbf{M} are smaller than unity. We look for indeterminacy in the next Section.

4 Indeterminacy

Our main result is that indeterminacy can in fact result. This stands in sharp contrast to MYJ, in which indeterminacy is ruled out in the one-sector model with no income effect and no collateral constraint.

- **Result 1:** In sharp contrast to MYJ, indeterminate equilibria result in our model with sufficiently high returns-to-scale.
- **Result 2:** In our benchmark calibration, with an elasticity of substitution of consumption of $\sigma = 1$ and $1/\varepsilon = 2.2$, indeterminacy arises at returns to scale of 1.915 and higher.

⁶The value of ψ in this calibration is 0.0288. In addition, to make the model and implied calibrations comparable, we normalize the parameter ν so that it approaches zero (in the benchmark case $\nu = 0.00024$). This is motivated by observing that for a positive ν , the fixed amount of land introduces de facto decreasing returns at the private (and social) level.

Clearly, increasing returns of 1.915 are not plausible. Most studies of returns to scale suggest much smaller values. For example, Burnside, Eichenbaum and Rebelo (1995, Table 2) adjust for utilization, as in the present model. They report a point estimate of 0.98 with a standard error of 0.34, which puts 1.915 outside of a reasonable confidence interval.

Lowering σ and/or ε , however, does reduce the threshold of scale economies, as seen in Figure 1. Here we illustrate the thresholds for indeterminacy for both $\sigma=1$ and $\sigma=0.5$. Attanasio and Weber (1989), Gruber (2006) and Mulligan (2002) provide support for the latter value. Still, the model requires labor supply elasticities well above 10 ($\sigma=1$) or 3 ($\sigma=0.5$) for plausible returns to scale. Therefore, we seek to find more empirically plausible parametrizations. Hence, in the next subsection, we examine the requirements for indeterminacy when we move away from this basic model.

5 Adding material inputs

In this Section, we modify the production function to account for materials usage. The addition of materials adds another margin along which firms adjust their production, and increases the elasticity of output with respect to labor. This is analogous to Wen's (1998) addition of varying capital utilization to the standard model. We denote by m_t intermediate goods input. Therefore, technology is now described by

$$y_t = m_t^{\eta} a_t^{(1-\eta)\nu} u_t^{\alpha(1-\eta)} k_t^{\alpha(1-\eta)} n_t^{(1-\alpha-\nu)(1-\eta)} Y_t^{\frac{\gamma}{1+\gamma}}.$$

Furthermore, we assume that the endogenous borrowing constraint becomes

$$\psi q_t a_t \ge w_t n_t + m_t \qquad 0 \le \psi \le 1$$

which implies that to be able begin production, agents have to obtain working capital for both the wage bill and materials (see also Kobayashi, Nakajima,

and Inaba, 2007). Essentially all first-order conditions carry through. In addition we have

$$\eta \frac{y_t}{m_t} - \frac{\lambda_t + \mu_t}{\lambda_t} = 0,$$

which determines the demand for the intermediate good. We adjust our benchmark calibration as follows: Jaimovich (2007) suggests a materials share of gross output of around 50 percent and a labor plus materials share of around 85 percent. In this vein, we fix the share of materials in the model to be 50 percent of gross output and target the wage share at 35 percent. We set $\mu/\lambda = 0.03$, to ensure that, given the calibration, the credit constraint binds. Then, $\eta = 0.515$, $\nu = 0.0023$, and $\psi = 0.2351$.

Figure 2 plots the indeterminacy regions for the extended model. Result 3 summarizes the results for our benchmark parameterization, and for $\sigma = 0.5$.

Result 3: In our benchmark calibration of the credit model with material usage, with $\sigma = 1$ ($\sigma = 0.5$), indeterminacy arises at returns to scale of 1.205 (1.155) and higher.

In the empirical literature, the estimates of returns to scale most relevant are that of Harrison (2003, Table 7), who estimates production functions for gross output, and corrects for utilization. She estimates internal returns (standard error) to be 0.98 (0.01) and the externality to be 0.165 (0.035). Returns to scale of 1.205 are well within two standard deviations of Harrison's (2003) estimate. In addition, recall that we have $\varepsilon = 1/2.2$, while in all existing work that we know of, infinitely elastic labor supply is used to achieve indeterminacy with plausible returns to scale.

⁷In 2000, Total Loans and Leases at Commercial Banks were 3.488 billion of current US dollars (source: Federal Reserve's FRED). The sum of aggregate market vales of residential land, values of homes and replacement cost of residential structures amounted to 27.500 billion (source Lincoln Institute of Land Policy). Hence, our value of ψ does not seem unreasonable. In addition, allowing it to increase leads to implausible values of other parameters in our model.

Infinitely elastic labor supplies are hard to defend from a microeconometric perspective (see for example Gourinchas and Parker, 2002; however Rogerson and Wallenius (2009) discuss reasons why microeconomic and macroeconomic estimates of labor-supply elasticities can differ). Moreover, Lubik (2007) estimates a sunspot model (a version of Wen, 1998) using US data. His estimates do suggest degrees of return to scale used in the theoretical literature; but these are too small for sunspot equilibria to arise, given his estimated labor supply elasticity: he finds that labor supply slopes up. That is, he rejects the indivisible labor argument of a completely elastic supply schedule in Benhabib-Farmer-Guo-Wen frameworks. In the present model, indeterminacy can arise with downward sloping labor demand and realistic labor supply elasticities.

For more perspective on this, and for a better comparison with Wen (1998) and Benhabib and Farmer (1996), Figure 3 looks also at very high labor supply elasticities in the present model, from 10 to 1000. For $\sigma=1$ (0.5), with $\varepsilon=1/100$, minimum returns to scale are 1.072 (1.028), and when $\varepsilon=1/1000$, they are 1.069 (1.025). These values are quite close to constant returns. Comparing our results with very high labor supply elasticity to previous work, our model obtains indeterminacy at considerably lower returns to scale. Wen (1998) for example needs returns to scale of about 1.11 to obtain indeterminacy.

5.1 Intuition

Overall, our results demonstrate that indeterminacy appears at reasonable levels of both returns to scale and labor supply elasticities. But what drives our results? In particular, how can indeterminacy occur here when it is ruled out in Jaimovich? In the Benhabib-Farmer-Wen models, sunspots work as follows. Upon optimistic expectations about the future, agents act upon (subjectively) higher wealth. Hence, labor supply shifts inwards. With increasing

returns high enough to make the reduced form labor demand upward sloping, employment rises and the expansionary sunspot cycle starts. In MYJ's set-up, there is no income effect on leisure, and so such expectations cannot be self-fulfilling.

However, in our model, with a collateral constraint, income effects are not necessary for indeterminacy to arise. Indeterminacy arises as a consequence of a relaxed credit constraint induced by optimistic expectations that drive up land prices. In particular, if people become optimistic about the prospects of the economy – for whatever extrinsic reason – their demand for assets, in particular, land, rises. As it is in fixed supply, the price of land rises, relaxing the credit constraint. Firms are able to expand production as distortions shrink: even though technology is unaffected, the downward-sloping labor demand shifts out. Real economic activity increases, and the optimistic expectation is self-fulfilled.

The behavior of aggregate variables under indeterminacy can be seen in Figure 4, which plots the impulse responses of the benchmark model with material usage to a one time pessimistic shock to expectations. Increasing returns are set at 1.22, which is just above the minimum requirement for indeterminacy. GDP, hours, consumption and the price of land all fall on impact (i.e. are procyclical) and all variables are very persistent. The drop in consumption is smaller than output's, reflecting a lower relative volatility of consumption, consistent with the data.⁸ Hours also fall, and their deviation from steady state appears to be more persistent than the other variables. The sunspot shock affects the financing possibilities of firms, and therefore their ability to hire new labor. Since the borrowing limit depends on asset values, the sharp fall in land prices reduces available credit.

It should be noted that inclusion of a income effect will actually counter this mechanism. That is, a leftward shift of labor supply would diminish

⁸Investment is more volatile than output.

the expansionary nature of the sunspot shock. It may, in fact, prevent the expectation from being realized. For example, consider a special case of King, Plosser and Rebelo (1988) preferences that is often used in previous work:

$$u(c_t, h_t) = \ln c_t - \phi h_t.$$

This corresponds to Hansen's (1985) real business cycle model. In this case, with infinitely elastic labor supply, the minimum increasing returns required for indeterminacy in the benchmark parametrization with materials would rise to 1.567. Here, the marginal rate of substitution between consumption and leisure is not independent of consumption and thus income effects are present in the labor supply decision. Hence, an optimistic sunspot, which can be interpreted as a positive wealth shock, causes a rise in leisure and a decline in labor. Under constant or low increasing returns, this leads to a decrease in output, thus generating a recession. Put another way, this version of the model requires much larger externalities to overturn the shift of labor supply.

6 Conclusion and future work

We have examined a general equilibrium model with collateral constraints and increasing returns to scale in production. With nonseparable utility, no income effect on the consumer's choice of leisure, and materials in the production function, indeterminacy of equilibria arises for more realistic parametrization than in previous, similar models without these features.

In terms of applications, we have in mind an explanation of the recent financial crisis, as well as other episodes in the economic history of the US. In particular, the current crisis has renewed interest among macroeconomists in models with credit frictions. In particular, we are interested in the role that speculative asset market bubbles play in this context.⁹ Of course, the idea that economies are inherently subject to bouts of speculation that lead to alternating booms and crises is not new,¹⁰ but the application of a model with indeterminacy of equilbria to such an episode will add to our understanding of them.

The model certainly has applications to historical episodes as well. Harrison and Weder (2006) apply a model with indeterminacy, but without a collateral constraint, to the 1930s, finding evidence that sustained pessimism turned what might have been a recession into the Great Depression. The introduction of a collateral constraint into this framework is likely to prove productive. In addition, Harrison and Weder (2009) examine the Roaring Twenties as a time of technological progress. Evidence of optimism during that decade bodes well for our model. While the Great Depression can be viewed as a time of pessimism in which collateral constraints were binding, their relaxation during the 1920s may provide a sound explanation for the roaring nature of that decade. In addition, it may also be more realistic to allow for intertemporal borrowing.¹¹ We plan to pursue these ideas in future work.

⁹See, for example, Kocherlakota (2000, 2009).

¹⁰See for example, Minsky (1985) and Kindleberger (2000). See also Akerlof and Shiller (2009), along with Farmer's (2009) critical review.

¹¹Thanks to Keiichiro Kobayashi for suggesting this to us.

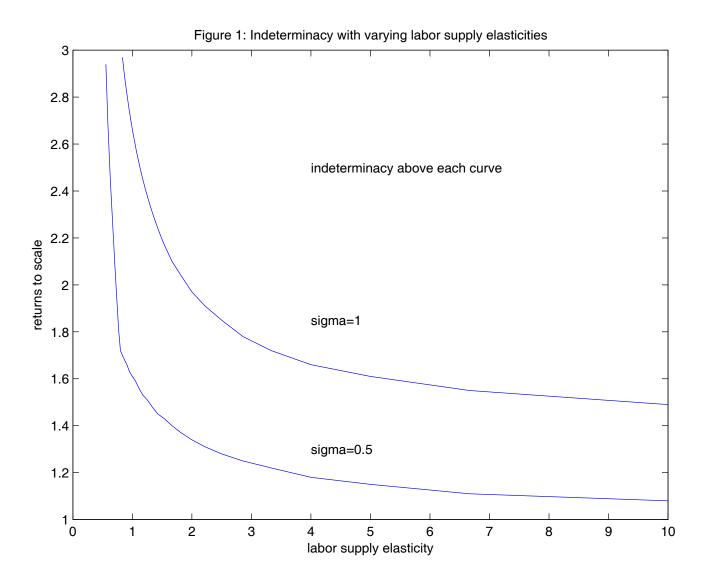
References

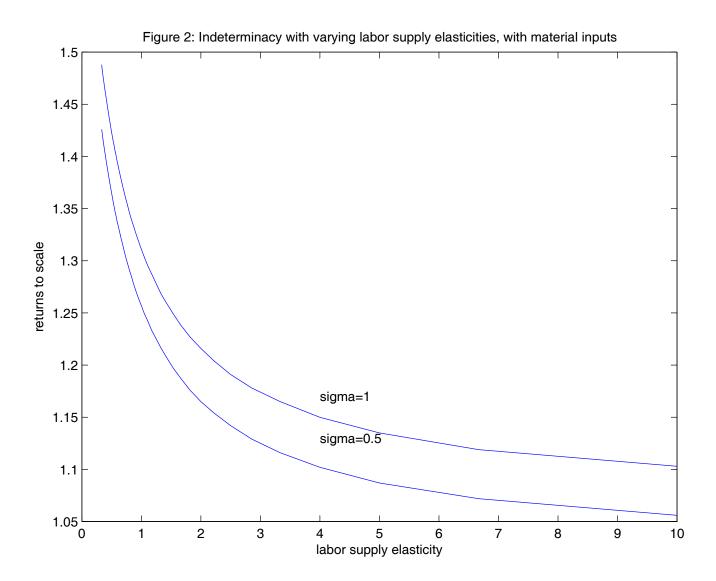
- [1] Akerlof, George A. and Robert J. Shiller (2009): Animal Spirits: How Human Psychology Drives the Economy, and Why It Matters for Global Capitalism, Princeton, New Jersey: Princeton University Press.
- [2] Attanasio, Orazio P and Weber, Guglielmo (1989): "Intertemporal Substitution, Risk Aversion and the Euler Equation for Consumption," *Economic Journal* **99**, 59-73, Supplement.
- [3] Basu, S. and J.G. Fernald (1997): "Returns to Scale in U.S. Production: Estimates and Implications, *Journal of Political Economy* **105**, 249-283.
- [4] Benhabib, Jess and Roger E. A. Farmer (1994): "Indeterminacy and Increasing Returns", *Journal of Economic Theory* **63**, 19-46.
- [5] Benhabib, Jess and Roger E.A. Farmer (1999): "Indeterminacy and Sunspots in Macroeconomics", in: J.B. Taylor and M. Woodford, eds., Handbook of Macroeconomics, Vol. 1A (North-Holland, Amsterdam) 387-448.
- [6] Benhabib, Jess and Roger E. A. Farmer (1996): "Indeterminacies and Sector Specific Externalities", Journal of Monetary Economics 37, 421-444.
- [7] Burnside, C., M. Eichenbaum and S. Rebelo (1995): "Capital Utilization and Returns to Scale," NBER Macro Annual, 67-110.
- [8] Chari, V. V., Patrick Kehoe, and Ellen McGrattan (2003): "Accounting for the Great Depression," Federal Reserve Bank of Minneaplis Quarterly Review 27:2, 2-8.
- [9] Cordoba, Juan C. and Marla Ripoll (2004): "Credit Cycles Redux," International Economic Review 45, 1011–1046.

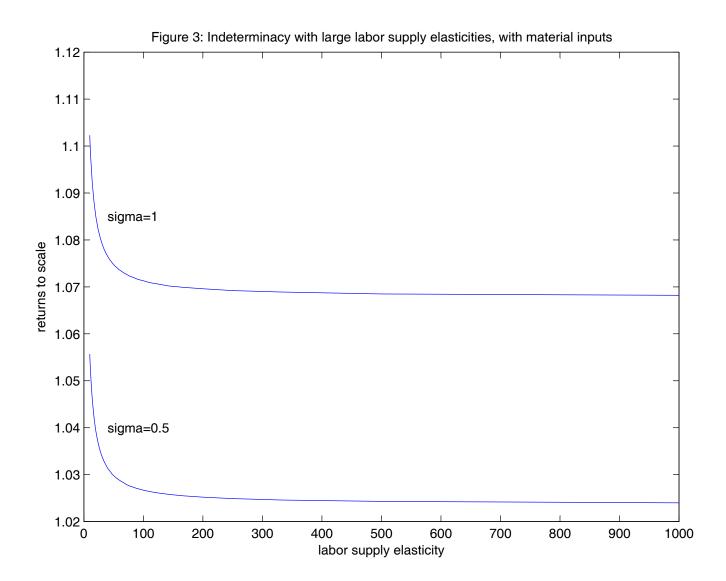
- [10] Devereux, Michael and Fabio Schiantarelli (1989): "Investment, Financial Factors and Cash Flow: Evidence From UK Panel Data", NBER Working Papers #3116.
- [11] Farmer, Roger (2009): "Animal Spirits: How Human Psychology Drives the Economy and Why it Matters for Global Capitalism, by George A. Akerlof and Robert J. Shiller. A Review." The Economic Record 85, 357-369.
- [12] Farmer, Roger and Jang-Ting Guo (1994): "Real Business Cycles and the Animal Spirits Hypothesis," *Journal of Economic Theory* **63**, 42-72.
- [13] Gourinchas, Pierre-Olivier and Jonathan A. Parker (2002): "Consumption Over the Life Cycle," *Econometrica* **70**, 47-89.
- [14] Greenwood, J., Z. Hercowitz, Z and G. Huffman (1988): "Investment, Capacity Utilization, and the Real Business Cycle. American Economic Review 78, 402-417.
- [15] Gruber, Jonathan (2006): "A Tax-Based Estimate of the Elasticity of Intertemporal Substitution", NBER Working Paper # 11945.
- [16] Hansen, G. (1985): "Indivisible Labor and the Business Cycle," Journal of Monetary Economics, 16, 309-328.
- [17] Harrison, Sharon G. (2003): "Returns to Scale and Externalities in the Consumption and Investment Sectors," Review of Economic Dynamics 6, 963-976.
- [18] Harrison, Sharon G. and Mark Weder (2006): "Did Sunspot Forces Cause the Great Depression?", *Journal of Monetary Economics* **53**, 1327-1339.

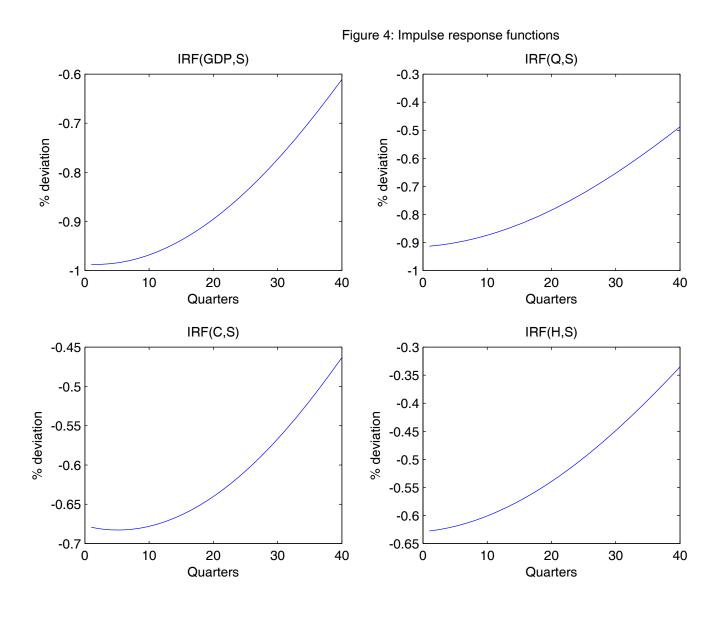
- [19] Harrison, Sharon G. and Mark Weder (2009): "Technological Change and the Roaring Twenties: A Neoclassical Perspective", Journal of Macroeconomics 31, 363-375.
- [20] Jaimovich, Nir (2007): "Firm Dynamics and Markup Variations: Implications for Multiple Equilibria and Endogenous Economic Fluctuations", Journal of Economic Theory 137, 300-325.
- [21] Jaimovich, Nir (2008): "Income Effects and Indeterminacy in a Calibrated One-Sector Growth Model", *Journal of Economic Theory* **143**, 610-623.
- [22] Kimball, Miles and Matthew Shapiro (2009): "Labor Supply: Are the Income and Substitution Effects Both Large or Both Small?" NBER Working Paper #14208.
- [23] Kindleberger, Charles P. (2000): Manias, Panics, and Crashes: A History of Financial Crises, Wiley New York.
- [24] King, Robert, Charles Plosser and Sergio Rebelo (1988): "Production, Growth and Business Cycles: I. the Basic Neoclassical Model," *Journal of Monetary Economics* 21, 195-232.
- [25] Kiyotaki, Nobuhiro and John Moore (1997): "Credit Cycles", Journal of Political Economy 105, 211-48.
- [26] Kobayashi, Keiichiro, Tomoyuki Nakajima and Masaru Inaba (2007): "Collateral Constraint and News-Driven Cycles, working paper.
- [27] Kobayashi, Keiichiro and Kengo Nutahara (2007): "Collateralized Capital and News-driven Cycles", *Economics Bulletin* 5, 1-9.

- [28] Kocherlakota, N. (2000), "Creating Business Cycles Through Credit Constraints," Federal Reserve Bank of Minneapolis Quarterly Review, Vol. 24.
- [29] Kocherlakota, N. (2009), "Bursting Bubbles: Consequences and Cures," working paper.
- [30] Lubik, Thomas (2007): "The Empirics of Indeterminacy", Federal Reserve Bank of Richmond, mimeo.
- [31] Maddison, Angus (1991): Dynamic Forces in capitalist Development: A long-run comparative view, Oxford.
- [32] Meng, Qinglai and Chong K. Yip (2008): "On Indeterminacy in One-Sector Models of the Business Cycle with Factor-Generated Externalities, *Journal of Macroeconomics* **30**, 97-110.
- [33] Minsky, Hyman (1985): "The Financial Instability Hypothesis: A Restatement". In: P Arestis and T Skouras (eds): Post Keynesian Economic Theory. A Challenge to Neo Classical Economics, Sussex: Weatsheaf Books
- [34] Mulligan, Casey B. (2002): "Capital, Interest, and Aggregate Intertemporal Substitution", NBER Working Paper 9373.
- [35] Rogerson, Richard and Johanna Wallenius (2009): "Micro and Macro Elasticities in a Life Cycle Model with Taxes", Journal of Economic Theory, forthcoming.
- [36] Wen, Yi (1998): "Capacity Utilization under Increasing Returns to Scale", Journal of Economic Theory 81, 7-36.









ABOUT THE CDMA

The Centre for Dynamic Macroeconomic Analysis was established by a direct grant from the University of St Andrews in 2003. The Centre funds PhD students and facilitates a programme of research centred on macroeconomic theory and policy. The Centre has research interests in areas such as: characterising the key stylised facts of the business cycle; constructing theoretical models that can match these business cycles; using theoretical models to understand the normative and positive aspects of the macroeconomic policymakers' stabilisation problem, in both open and closed economies; understanding the conduct of monetary/macroeconomic policy in the UK and other countries; analyzing the impact of globalization and policy reform on the macroeconomy; and analyzing the impact of financial factors on the long-run growth of the UK economy, from both an historical and a theoretical perspective. The Centre also has interests in developing numerical techniques for analyzing dynamic stochastic general equilibrium models. Its affiliated members are Faculty members at St Andrews and elsewhere with interests in the broad area of dynamic macroeconomics. Its international Advisory Board comprises a group of leading macroeconomists and, ex officio, the University's Principal.

Affiliated Members of the School

Dr Fabio Aricò.

Dr Arnab Bhattacharjee.

Dr Tatiana Damjanovic.

Dr Vladislav Damjanovic.

Prof George Evans.

Dr Gonzalo Forgue-Puccio.

Dr. Michal Horvath

Dr Laurence Lasselle.

Dr Peter Macmillan.

Prof Rod McCrorie.

Prof Kaushik Mitra.

Dr. Elisa Newby

Prof Charles Nolan (Director).

Dr Geetha Selvaretnam.

Dr Ozge Senay.

Dr Gary Shea.

Prof Alan Sutherland.

Dr Kannika Thampanishvong.

Dr Christoph Thoenissen.

Dr Alex Trew.

Senior Research Fellow

Prof Andrew Hughes Hallett, Professor of Economics, Vanderbilt University.

Research Affiliates

Prof Keith Blackburn, Manchester University.

Prof David Cobham, Heriot-Watt University.

Dr Luisa Corrado, Università degli Studi di Roma.

Prof Huw Dixon, Cardiff University.

Dr Anthony Garratt, Birkbeck College London.

Dr Sugata Ghosh, Brunel University.

Dr Aditya Goenka, Essex University.

Dr Michal Horvath, University of Oxford.

Prof Campbell Leith, Glasgow University.

Prof Paul Levine, University of Surrey.

Dr Richard Mash, New College, Oxford.

Prof Patrick Minford, Cardiff Business School.

Dr Elisa Newby, University of Cambridge.

Dr Gulcin Ozkan, York University.

Prof Joe Pearlman, London Metropolitan University.

Prof Neil Rankin, Warwick University.

Prof Lucio Sarno, Warwick University.

Prof Eric Schaling, South African Reserve Bank and Tilburg University.

Prof Peter N. Smith, York University.

Dr Frank Smets, European Central Bank.

Prof Robert Sollis, Newcastle University.

Prof Peter Tinsley, Birkbeck College, London.

Dr Mark Weder, University of Adelaide.

Research Associates

Mr Nikola Bokan.

Mr Farid Boumediene.

Miss Jinyu Chen.

Mr Johannes Geissler.

Mr Ansgar Rannenberg.

Mr Qi Sun.

Advisory Board

Prof Sumru Altug, Koç University.

Prof V V Chari, Minnesota University.

Prof John Driffill, Birkbeck College London.

Dr Sean Holly, Director of the Department of Applied Economics, Cambridge University.

Prof Seppo Honkapohja, Bank of Finland and Cambridge University.

Dr Brian Lang, Principal of St Andrews University.

Prof Anton Muscatelli, Heriot-Watt University.

Prof Charles Nolan, St Andrews University.

Prof Peter Sinclair, Birmingham University and Bank of England.

Prof Stephen J Turnovsky, Washington University.

Dr Martin Weale, CBE, Director of the National Institute of Economic and Social Research.

Prof Michael Wickens, York University.

Prof Simon Wren-Lewis, Oxford University.

RECENT WORKING PAPERS FROM THE CENTRE FOR DYNAMIC MACROECONOMIC ANALYSIS

Number	Title	Author(s)
CDMA07/18	The Millennium Development Goals and Sovereign Debt Write-downs	Sayantan Ghosal (Warwick), Kannika Thampanishvong (St Andrews)
CDMA07/19	Robust Learning Stability with Operational Monetary Policy Rules	George Evans (Oregon and St Andrews), Seppo Honkapohja (Cambridge)
CDMA07/20	Can macroeconomic variables explain long term stock market movements? A comparison of the US and Japan	Andreas Humpe (St Andrews) and Peter Macmillan (St Andrews)
CDMA07/21	Unconditionally Optimal Monetary Policy	Tatiana Damjanovic (St Andrews), Vladislav Damjanovic (St Andrews) and Charles Nolan (St Andrews)
CDMA07/22	Estimating DSGE Models under Partial Information	Paul Levine (Surrey), Joseph Pearlman (London Metropolitan) and George Perendia (London Metropolitan)
CDMA08/01	Simple Monetary-Fiscal Targeting Rules	Michal Horvath (St Andrews)
CDMA08/02	Expectations, Learning and Monetary Policy: An Overview of Recent Research	George Evans (Oregon and St Andrews), Seppo Honkapohja (Bank of Finland and Cambridge)
CDMA08/03	Exchange rate dynamics, asset market structure and the role of the trade elasticity	Christoph Thoenissen (St Andrews)
CDMA08/04	Linear-Quadratic Approximation to Unconditionally Optimal Policy: The Distorted Steady-State	Tatiana Damjanovic (St Andrews), Vladislav Damjanovic (St Andrews) and Charles Nolan (St Andrews)
CDMA08/05	Does Government Spending Optimally Crowd in Private Consumption?	Michal Horvath (St Andrews)
CDMA08/06	Long-Term Growth and Short-Term Volatility: The Labour Market Nexus	Barbara Annicchiarico (Rome), Luisa Corrado (Cambridge and Rome) and Alessandra Pelloni (Rome)
CDMA08/07	Seigniorage-maximizing inflation	Tatiana Damjanovic (St Andrews) and Charles Nolan (St Andrews)
CDMA08/08	Productivity, Preferences and UIP deviations in an Open Economy Business Cycle Model	Arnab Bhattacharjee (St Andrews), Jagjit S. Chadha (Canterbury) and Qi Sun (St Andrews)

www.st-and.ac.uk/cdma

		www.st-and.ac.uk/
CDMA08/09	Infrastructure Finance and Industrial Takeoff in the United Kingdom	Alex Trew (St Andrews)
CDMA08/10	Financial Shocks and the US Business Cycle	Charles Nolan (St Andrews) and Christoph Thoenissen (St Andrews)
CDMA09/01	Technological Change and the Roaring Twenties: A Neoclassical Perspective	Sharon Harrison (Columbia) Mark Weder (Adeleide)
CDMA09/02	A Model of Near-Rational Exuberance	George Evans (Oregon and St Andrews), Seppo Honkapohja (Bank of Finland and Cambridge) and James Bullard (St Louis Fed)
CDMA09/03	Shocks, Monetary Policy and Institutions: Explaining Unemployment Persistence in "Europe" and the United States	Ansgar Rannenberg (St Andrews)
CDMA09/04	Contracting Institutions and Growth	Alex Trew (St Andrews)
CDMA09/05	International Business Cycles and the Relative Price of Investment Goods	Parantap Basu (Durham) and Christoph Thoenissen (St Andrews)
CDMA09/06	Institutions and the Scale Effect	Alex Trew (St Andrews)
CDMA09/07	Second Order Accurate Approximation to the Rotemberg Model Around a Distorted Steady State	Tatiana Damjanovic (St Andrews) and Charles Nolan (St Andrews)
CDMA09/08	Both Sides of the Story: Skill-biased Technological Change, Labour Market Frictions, and Endogenous Two-Sided Heterogeneity	Fabio R. Aricó (St Andrews)
CDMA09/09	The Taylor Principle and (In-) Determinacy in a New Keynesian Model with hiring Frictions and Skill Loss	Ansgar Rannenberg (St Andrews)

For information or copies of working papers in this series, or to subscribe to email notification, contact:

Jinyu Chen Castlecliffe, School of Economics and Finance University of St Andrews Fife, UK, KY16 9AL

Email: jc736@at-andrews.ac.uk; Phone: +44 (0)1334 462445; Fax: +44 (0)1334 462444.